

ofs

Microcable Solutions Guide

Implementing or upgrading modern Fiber-To-The-Subscriber (FTTx) or underground networks can be complex and challenging. To help make deployment faster and less costly, especially in locations where space is at a premium, OFS developed the MiDia[®] and AccuRibbon[®] DuctSaver[®] Microcable families. These microcables are specifically optimized for air-blown applications.

An ideal solution for congested networks, OFS microcables are available in a range of designs to meet the needs of virtually any air-blown installation. With a product line including Telcordia GR-20 compliant designs, ultra-high-density constructions and the world's first ribbon microcable, OFS offers a microcable suited for your most demanding application.

OFS microcables are an excellent choice whether your project involves overriding cables in existing ducts, installation into unused innerducts or greenfield "grow-as-you-go" deployments. Moreover, these offer the exceptional performance, reliability value that you've come to expect from OFS.

cables and

MiDia[®] Loose Tube Microcables

For providers who prefer loose tube cable designs, OFS offers the MiDia portfolio of microcables. Specifically designed for exceptional air-blown installation performance, these microcables can help to lower deployment costs while increasing capacity and fiber density in limited spaces. By allowing providers to deploy fiber only as needed, MiDia microcables help to defer initial investment costs while providing the flexibility needed for future technology upgrades.

MiDia[®] Micro FX Cable

- Rifled outer jacket reduces friction for enhanced installation performance
- Optimized 1.7 mm buffer tubes and outer jacket thickness support long, continuous blowing distances.
- Telcordia GR-20 compliant (as a special applications cable)
- Crush resistance equivalent to larger, heavier outside plant cables (200 N/cm)
- Fiber counts from 2 to 144

For higher-density applications

MiDia[®] Micro GX Cable

- Small diameter, lightweight design helps save time and money while retaining ease of installation
- 1.5 mm buffer tubes and outer jacket engineered to maximize airblown installation performance
- High fiber density ratio helps further increase capacity in limited spaces
- Fiber counts of 2 to 288

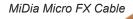
MiDia^{® 200} Micro FX Cable

- Even greater capacity for fiber density and cost saving opportunities
- Space-efficient, 200 micron bend-optimized fibers create a highly compact cable with a greater fiber count per buffer tube
- Up to a 100% higher density per cable helps maximize network duct systems and infrastructure
- Outer jacket and 1.7 mm buffer tubes optimized for continuous, long blowing distances
- Fiber counts of 96 to 288

HATER FOR MIDIA MICROCABLES (examples)MIDIa200 MICRO FX
Cable
6.3 mmMIDIA MICRO GX
Cable
8.6 mmMIDIA MICRO GX
Cable
8.6 mmMIDIA MICRO FX
Cable
9.7 mmMIDIA MICRO FX
Cable
9.7 mm

MiDia 200 Micro FX Cable

MiDia Micro GX Cable



AccuRibbon® DuctSaver® Ribbon Microcables

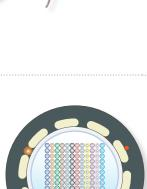
For service providers who prefer ribbon cables and the benefits of mass fusion splicing, OFS offers the AccuRibbon DuctSaver product line of microcables. While making optimum use of valuable duct space, these microcables also help maximize the key advantages of air-blown microduct installation - namely, rapid deployment and service activation.

AccuRibbon[®] DuctSaver[®] FX Microcable

- · Supports mass fusion splicing for rapid termination and efficient use of space
- · Outer jacket improves friction coefficient to optimize air-blown deployment
- · Complies with ICEA, Telcordia and IEC specifications for reliable performance
- Fiber counts of 6 to 96

AccuRibbon[®] DuctSaver[®] DT Microcable

- · Gel-free ribbon cable helps reduce cable end preparation time
- · Helps reduce time spent on splicing and emergency restoration
- Removal of cable gels promotes faster splicing with higher first-pass yields for a cleaner work environment
- · AccuRibbon units support mass fusion splicing
- Available with 144 fibers



AccuRibbon DuctSaver FX Cable

AccuRibbon DuctSaver DT Cable

AccuRibbon DuctSaver Microcables (examples)

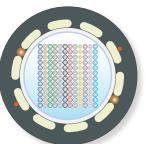
48-Fiber DuctSaver FX Cable



72-Fiber DuctSaver FX Cable



144-Fiber DuctSaver DT Cable



MIcrocable Specifications

The tables below provide key performance and dimensional specifications for OFS microcables. For questions or additional information on these products, please contact your OFS representative.

MiDia Micro FX Cable Specifications							
Fiber Count	2 to 72	73 to 96	97 to 144				
Buffer Tube Size (mm)	1.7 mm	1.7 mm	1.7 mm				
Fibers per Tube	12	12	12				
Outer Diameter (OD) mm(in)	6.4 (0.25)	7.5 (0.30)	9.7 (0.38)				
Telcordia GR-20	Yes	Yes	Yes				
Tensile Rating lb(N)	300 (1335)	300 (1335)	300 (1335)				
Crush Resistance N/cm	220 N/cm	220 N/cm	220 N/cm				
Weight lb/kft (kgf/km)	22 (33)	34 (50)	55 (82)				
Minimum Storage Coil cm(in)	46 (18)	46 (18)	46 (18)				
Operating Temperature	-40°F to 158°F (-40°C to 70°C)	-40°F to 158°F (-40°C to 70°C)	-40°F to 158°F (-40°C to 70°C)				

MiDia Micro GX & MiDia²⁰⁰ Micro FX Cable Specifications

		MiDia Micr	o GX Cable		Mi	Dia ²⁰⁰ Micro FX Ca	able
Fiber Count:	2-72	73-96	97-144	145-288	96 & 144	192	240 & 288
Buffer Tube Size (mm)	1.5	1.5	1.5	1.5	1.7	1.7	1.7
Fibers per Tube	12	12	12	12	24	24	24
Outer Diameter (OD) mm(in)	5.7 (0.23)	6.5 (0.26)	8.6 (0.34)	10.2 (0.40)	6.3 (0.25)	7.6 (0.30)	9.6 (0.38)
Telcordia GR-20	No						
Tensile Rating lb(N)	135 (600)	180 (800)	337 (1500)	360 (1600)	157 (700)	243 (1079)	382 (1700)
Crush Resistance N/cm	50	50	50	80	100	100	100
Weight lb/kft (kgf/km)	20 (28)	26 (39)	44 (65)	61 (91)	26 (40)	37 (55)	61 (90)
Minimum Storage Coil cm(in)	46 (18)	46 (18)	46 (18)	46 (18)	46 (18)	46 (18)	46 (18)
Operating Temperature	-22°F to 158°F (-30°C to 70°C)						

	AccuRib	bon DuctSaver FX Ca	AccuRibbon DuctSaver DT Cable	
Fiber Count:	6 to 48	12 to 72	84 to 96	144 Only
Fibers per AccuRibbon Unit	6	12	12	12
Outer Diameter (OD) mm(in)	5.8 (0.23)	7.5 (0.30)	9.1 (0.36)	10.5 (0.41)
Telcordia GR-20	Yes	Yes	No	Yes
Tensile Rating lb(N)	135 (600)	300 (1334)	300 (1334)	300 (1334)
Crush Resistance N/cm	220 N/cm	220 N/cm	220 N/cm	220 N/cm
Weight Ib/kft (kgf/km)	33 (49)	36 (54)	52 (72)	131 (190)
Minimum Storage Coil cm(in)	61 (24)	61 (24)	61 (24)	61 (24)
Operating Temperature	-40°F to 158°F (-40°C to 70°C)			

Microduct Recommendations

Selecting the right microduct is critical to the success of any microcable deployment. The formulation and surface finish of a microduct's low-friction layers are vitally important to achieving long, continuous blowing distances. In the same way, a microcable's optimized outer diameter, weight, stiffness and low-friction jacket also play a critical role in installation performance. When the most appropriate microcable for an application is used with the right microduct, these critical features combine, in a synergistic way, to deliver smooth, air-blown deployment with maximum, continuous blowing distances.

The tables below outline recommended microduct sizes based on application and microcable outer diameter. Consult with your OFS representative on selecting the right microduct for your application.

Microduct R	ecommendations		
		Mininum Micro	duct Dimensions (OD/ID)
mm** Cable & Fiber Count	Cable OD mm	Duct Installation	Direct Buried Instal- lation
MiDia Micro FX 2-72	6.4	12/10	12.7/10
			-
73-96	7.5	12/10	16/12
97-144	9.7	16/13	18/14
MiDia Micro GX			
2-72	5.8	10/8	12.7/10
73-96	6.5	12/10	12.7/10
97-144	8.6	16/13	18/14
144-288	10.2	18/14	22/17
MiDia ²⁰⁰ Micro F	Х		
96 & 144	6.3	12/10	12.7/10
192	7.6	16/13	16/12
240 & 288	9.6	16/13	18/14
AccuRibbon Duo	ctSaver FX		
6-48	5.8	10/8	12.7/10
12-72	7.5	12/10	16/12
84-96	9.1	16/13	18/14
AccuRibbon Duo	ctSaver DT		
144	10.5	18/14	22/17

Maximum Fiber Count for a Given Microduct - Duct Installation

		Cable Type			
Microduct Dimensions (OD/ID) mm	-	MiDia MIcro GX	MiDia ²⁰⁰ Micro FX	AccuRibbon DuctSaver FX	AccuRibbon
10/8	N/A*	72	N/A	48	N/A
12/10	96	96	144	72	N/A
16/12	96	144	192	72	N/A
16/13	144	144	288	96	N/A
18/14	-	288	288	96	144
18/15	-	288	288	96	144
22/17	-	288	288	96	144

Maximum Fiber Count for a Given Microduct - Direct Buried Installation

		Cable Type			
Microduct Dimensions (OD/ID) mm	MiDia Micro FX	MiDia Micro GX	MiDia ²⁰⁰ Micro FX	AccuRibbon DuctSaver FX	AccuRibbon DuctSaver DT
12.7/10	72	96	144	48	N/A*
16/12	96	96	192	72	N/A
18/14	144	144	288	96	N/A
22/17	-	288	288	96	144

*Note: N/A denotes "not applicable."

**Note: Minimum duct sizes apply to microduct that is blown into existing innerduct. For direct buried applications of bundled microducts, thick-walled products or the next larger-size microduct are recommended to account for deformation that may occur in the microduct in a direct buried environment. Contact OFS for additional information and recommendations.

The Fiber is the Network[™]: Fiber Choices for Microcable Applications

Fiber selection is a critical component in the planning of FTTx and microcable deployments. Providers need the proven superior performance and reliability of OFS optical fiber. OFS offers a complete portfolio of leading-edge, zero water peak (ZWP) and bend-optimized ZWP single-mode optical fibers to meet the needs of your specific microcable application.

AllWave® Zero Water Peak (ZWP) Single-Mode Fiber

For peak performance today and maximum future upgrade capability, our patented, industry-first AllWave ZWP Single-Mode Fiber provides 50% more usable bandwidth, with low optical loss across the optical spectrum from 1260-1625 nm.

AllWave®+ and AllWave One ZWP Single-Mode Fibers

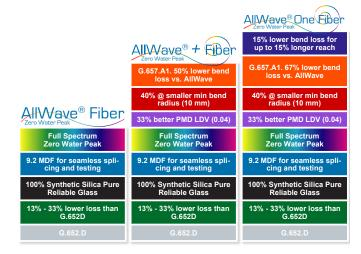
To support tighter bends and longer reach in FTTx, metropolitan and backhaul networks, OFS specifically designed AllWave+ Fiber. Our AllWave One ZWP Fiber focuses on these same applications, along with long haul networks, and is an excellent option where G.652.D fiber is specified and even greater bending performance is desired.

AllWave® FLEX ZWP Fiber

In deployments that demand benchmark bending performance, our AllWave *FLEX* ZWP Fiber offers low macrobend and microbend loss, along with excellent splicing and PMD performance.

AllWave FLEX and FLEX+ 200 Micron ZWP Fibers

The 200 micron (μ m) AllWave *FLEX* and AllWave *FLEX*+ Bend-Optimized Single-Mode Fibers require 46% less area than conventional 250 μ m coated fibers, allowing smaller diameter cables and a greater number of fibers per buffer tube. These fibers offer all the advantages of standard AllWave *FLEX* fibers along with outstanding macrobend and microbend performance wherever small bend diameters may be encountered.



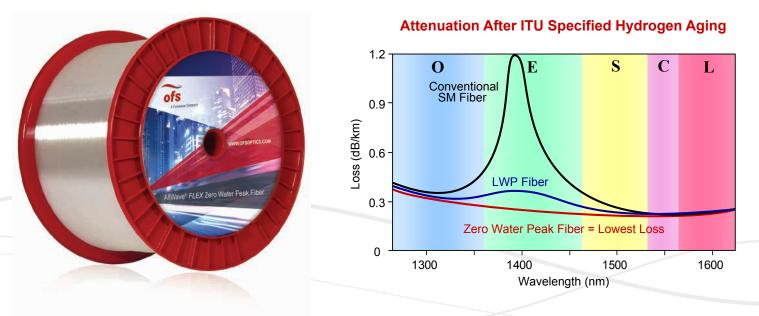
Outstanding Macrobend Performance

AllWave FLEX Fiber

- 100 turns on a 25 mm radius mandrel ≤ 0.01 dB @ 1550 nm ≤ 0.05 dB @ 1625 nm
- 10 turns on a 15 mm radius mandrel ≤ 0.2 dB @ 1550 nm ≤ 0.5 dB @ 1625 nm
- 1 turn on a 10 mm radius mandrel
 ≤ 0.2 dB @ 1550 nm
 ≤ 0.5 dB @ 1625 nm

AllWave FLEX+ Fiber

- 10 turns on a 15 mm radius mandrel ≤ 0.03 dB @ 1550 nm ≤ 0.1 dB @ 1625 nm
- 1 turn on a 10 mm radius mandrel ≤ 0.1 dB @ 1550 nm ≤ 0.2 dB @ 1625 nm
- 1 turn on a 7.5 mm radius mandrel
 ≤ 0.5 dB @ 1550 nm
 ≤ 1.0 dB @ 1625 nm



For help in selecting the right fiber for your microcable application, consult your OFS representative.

Installation Information

Before deploying any MiDia Microcable, please consult OFS Installation Practice IP-055 (March 2014).

The MiDia microcable family varies in tensile load ratings and diameters based on targeted design applications. MiDia Micro FX Cables comply with Telcordia GR-20 standards. Because of their reduced size and strength, MiDia Micro GX and MiDia²⁰⁰ Micro FX Cables do not comply with Telcordia GR-20 requirements, but do meet application and industry IEC performance standards. For this reason, extra care must be taken during the handling and installation of these cables.

MiDia Microcables are optimized for use in underground duct air-blown applications. In general, MiDia Microcables are not recommended for aerial appli-



cations since they are not designed to withstand exposure to aerial storm loads.

The MiDia Micro FX Cable meets the requirements of the ICEA-640, Section 7.34 Mid-Span Buffer Tube Storage test and is capable of buffer tube storage in above-ground pedestals or underground closures. However, MiDia Micro GX and MiDia²⁰⁰ Micro FX Microcables are not recommended for use in pedestal splicing applications. The combination of small buffer tube diameters, narrow splice trays and potential exposure to extremely low temperatures may create fiber macrobending and increased attenuation in these applications.

During installation, it is critical to avoid loading the microcables beyond their maximum rated tensile loads (see Table 1). In addition, care must be taken to avoid bending the cables below their minimum bend diameters (see Table 2).

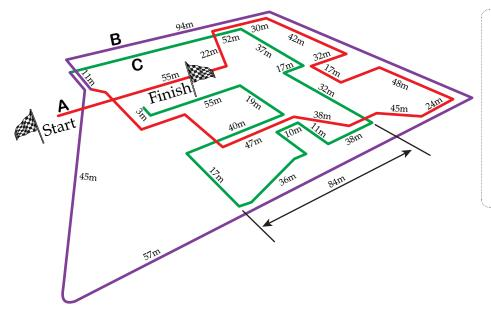
Cable Temperature Characteristics (all fiber counts)								
Temperature	All MiDia Microcables*	AccuRibbon DuctSaver FX	AcccuRibbon DuctSaver DT					
Operation	-22°F to 158°F (-30°C to 70°C)	-40°F to 158°F (-40°C to 70°C)	-40°F to 158°F (-40°C to 70°C)					
Installation	5°F to 104°F (-15°C to 40°C)	-22°F to 140°F (-30°C to 60°C)	-22°F to 140°F (-30°C to 60°C)					
Storage/Shipping	-40°F to 158°F (-40°C to 70°C)	-40°F to 167°F (-40°C to 75°C)	-40°F to 167°F (-40°C to 75° C)					
* MiDia Micro GX 288	B-Fiber Count Cables require a -22°F	to 140°F (-30°C to 60°C) operationa	I temperature					

		Long Torm lb		imum Bend Dia	neters	
MiDia Micro FX	Short Term lb (N)	Long Term lb (N)	MiDia Micro FX	no load (in.)	with load (in.)	storage (in.)
12-72 Fibers	300 (1335)	90 (400)	2-72 Fibers	6	8	6
73-96 Fibers	300 (1335)	90 (400)	73-96 Fibers	6	8	6
97-144 Fibers	300 (1335)	90 (400)	97-144 Fibers	8	8	7
MiDia Micro GX			MiDia Micro GX			
24-72 Fibers	100 (440)	30 (130)	2-72 Fibers	6	8	6
73-96 Fibers	130 (590)	40 (175)	73-96 Fibers	6	8	6
97-144 Fibers	215 (960)	65 (290)	97-144 Fibers	6	8	7
288 Fibers	270 (1205)	80 (360)	145-288 Fibers	8	10	7
MiDia ²⁰⁰ Micro FX	· · /	()	MiDia ²⁰⁰ Micro FX			
96-144 Fibers	180 (800)	55 (240)	96-144 Fibers	6.0 (150)	12.0 (300)	18.0 (460)
192 Fibers	245 (1100)	90 (400)	192 Fibers	10.0 (250)	20.0 (500)	18.0 (460)
240-288 Fibers	380 (1700)	135 (600)	240-288 Fibers	12.0 (300)	20.0 (500)	18.0 (460)
AccuRibbon Duct	. ,		AccuRibbon Duct	Saver FX		
6-48 Fibers	135 (600)	67 (298)	6-48 Fibers	7.0 (175)	10.0 (235)	24.0 (610)
12-72 Fibers	300 (1335)	90 (400)	12-72 Fibers	9.0 (225)	12.0 (300)	24.0 (610)
84-96 Fibers	300 (1335)	90 (400)	84-96 Fibers	11.0 (275)	15.0 (365)	24.0 (610)
AccuRibbon Duct	. ,		AccuRibbon Duct	Saver DT		
144 Fibers	300 (1335)	90 (400)	144 Fibers	13.0 (315)	17.0 (42.0)	24.0 (610)

The Microcable Experts

Did you know that OFS has years of experience in manufacturing and installing microcables?

- OFS microcables have been successfully blown into the testbed below, an extremely challenging scenario.
- Contact OFS for installation recommendations for your particular network.



Microcables are optimized for airblown installation applications and, as such, are less robust than traditional cables.

Microcables are NOT designed for aggressive handling scenarios including, as an example, shared and undersized hand-holes. In these situations, cables are often exposed to excessive crush forces and are routinely accessed and removed (with coiling and recoiling)

Microcable	relative performa	ance versus Fort	ex™ DT Duct Ca	ble (1-5, 5 is bes	t)	
Product	Fiber Density	Blowing performance		Handling/Ruggedness in harsh environments – crush/kink resistance		
	· ·····	(distance and speed)	Coiling & handling	Crush and Tensile	Fiber handling	
Fortex DT	2	3	5	5	5	
MiDia Micro FX	3	5	4 (GR-20 compliant)	4 (GR-20 compliant)	4	
MiDia Micro GX	4	5	2	2	4	
MiDia ²⁰⁰ Micro FX	5	5	3	3	2 (24 fibers/tube, 200 µm fiber)	



MiDia Microcable Ordering Information

	Fiber	Fiber	Fiber	Fiber		Typical *	Maximum Cable on Reel
Single-Mode Fiber	(S1)	(S2)	(SF)	Standards	Wavelengths (nm)	Attenuation (dB/km)	Attenuation (dB/km)
IIWave [®] ZWP Fiber	3	В	Е	G.652.D	1310/1385/1550	-	0.35/0.31/0.25
IIWave+ ZWP Fiber	3	С	Е	G.652.D/G.657.A1	1310/1385/1550	-	0.35/0.31/0.25
IIWave FLEX ZWP Fiber	5	В	Е	G.652.D/G.657.A1	1310/1385/1550	-	0.35/0.31/0.25
IlWave Low Loss Fiber	3	А	Е	G.652.D	1310/1385/1550	0.33/0.31/0.19	0.34/0.31/0.22
IIWave One Fiber	3	F	Е	G.652.D/G.657.A1	1310/1385/1550	0.33/0.31/0.19	0.34/0.31/0.22
rueWave [®] RS LWP Fiber*	6	2	6	G.655.C&D	1550	0.21	0.25
eraWave® Fiber*	6	2	R	G.654.B	1550	0.19	0.25
eraWave ULL Fiber*	6	9	R	G.654.B	1550	0.18	0.22
/ultimode Fiber							
32.5 µm Fiber	R	U	9	OM1 62.5 µm	850/1300	-	3.4/1.0
2.0 µ111 1001		F	2	OM3 50 µm	850/1300	-	2.4/0.7
	R	F	-				
aserWave [®] <i>FLEX</i> 300 Fiber aserWave <i>FLEX</i> 550 Fiber MiDia Microcable Orde	R ring Inf	Н	2	OM4 50 μm	850/1300	- E Fiber Count	2.4/0.7
aserWave [®] FLEX 300 Fiber aserWave FLEX 550 Fiber MiDia Microcable Orde	R ring Inf	Н	2 ion	OM4 50 μm	850/1300 Fiber ² Sheath Core <u>1 S2 SF S3 S4 S5 S</u>		2.4/0.7
LaserWave [®] <i>FLEX</i> 300 Fiber LaserWave <i>FLEX</i> 550 Fiber MiDia Microcable Orde Example: AT–5BE43CT- <i>N</i> S1 = Fiber Selection See S1 in Fiber Type ta S2 = Fiber Transmission P See S2 in Fiber Type ta SF = Fiber Type ²	R ring Inf NN ¹ able abov erforma	H format	2 ion Par S	OM4 50 μm t Number: AT - <u>S</u> 4 = Tensile Load 3 = MiDia Micro 5 = MiDia Micro Table 1, pag	Fiber ² Sheath Core <u>1 S2 SF S3 S4 S5 S</u> FX (300 lb/1335 N) GX (by fiber count – see ge 4) ro FX (by fiber count – see	<u>6</u> - <u>NNN</u> S6 = Fibers per Bu C = 24 Fibers FX only) T = 12 Fibers	uffer Tube per Tube (MiDia ²⁰⁰ Micro per Tube (MiDia Micro FX a Micro GX) t

OFS OPTICAL CABLE AT-3BE43CT-NNN {MM-YY} {HANDSET SYMBOL} {NNN} F {SERIAL #]

² Contact OFS Order Management for information on other cable variations, including additional fiber types, attenuation, and custom cable print. **NOTE**: For more information regarding typical attenuation as well as attenuation parameters on Link Design Value (LDV) (Maximum end-to-end attenuation over a concatenated span), please see OFS Application Note AN-111 which can be downloaded at www.ofsoptics.com or contact your OFS representative.

* TeraWave ULL, TeraWave and TrueWave RS LWP Fiber Types are not available in MiDia GX Cables.



AccuRibbon DuctSaver Microcable Ordering Information

(SF) Standards E G.652.D E G.652.D/G.657.A1 E G.652.D/G.657.A1 E G.652.D/G.657.A1 E G.652.D/G.657.A1 E G.652.D/G.657.A1	Wavelengths (nm) 1310/1385/1550 1310/1385/1550 1310/1385/1550 1310/1385/1550 1310/1385/1550 1310/1385/1550	Attenuation (dB/km) - - - 0.33/0.31/0.19	Attenuation (dB/km) 0.35/0.31/0.25 0.35/0.31/0.25 0.35/0.31/0.25	
E G.652.D/G.657.A1 E G.652.D/G.657.A1 E G.652.D	1310/1385/1550 1310/1385/1550 1310/1385/1550	- - 0.33/0.31/0.19	0.35/0.31/0.25 0.35/0.31/0.25	
E G.652.D/G.657.A1 E G.652.D	1310/1385/1550 1310/1385/1550	- - 0.33/0.31/0.19	0.35/0.31/0.25	
E G.652.D	1310/1385/1550	- 0.33/0.31/0.19		
		0.33/0.31/0.19		
E G.652.D/G.657.A1	1310/1385/1550		0.35/0.31/0.22	
	1310/1303/1330	0.33/0.31/0.19	0.35/0.31/0.22	
6 G.655.C&D	1550	0.21	0.25	
R G.654.B	1550	0.20	0.25	
9 OM1 62.5 μm	850/1300	-	3.4/1.0	
2 OM3 50 µm	850/1300	-	2.4/0.7	
2 OM4 50 µm	850/1300	-	2.4/0.7	
rt Number: AT- <u>S1</u>	Fiber ² Sheath Con 2 <u>S2 SF</u> <u>S3 S4</u> <u>S5</u>		Oversheath	
M = 6 Fibers per F DuctSaver F	Ribbon – AccuRibbon X only	only)	AccuRibbon DuctSaver DT Io Oversheath	
DuctSaver F 3 = 12 Fibers per DuctSaver D	X only Ribbon – AccuRibbon	x = Dielectric/No Oversheath NNN = Fiber Count 002 to 048 (AccuRibbon DuctSaver FX – 6-fiber ribbons)		
(AccuRibbon	Dielectric Central Core DuctSaver FX only) T (gel-free microcable, I toneable)	– 12-fiber ribb 084 to 096 (– 12 fiber ribb	(AccuRibbon DuctSaver FX oons) bbon DuctSaver DT only –	
rt	Number: AT- <u>S1</u> S4 = Cable Core Desi M = 6 Fibers per I DuctSaver F2 G = 12 Fibers per DuctSaver F2 3 = 12 Fibers per		Number: AT-S1 S2 SF.S3 S4.S5 S6 - NNN S4 = Cable Core Design S6 = Central Core - T = Toneable (only) G = 12 Fibers per Ribbon - AccuRibbon S6 = Central Core - T = Toneable (only) G = 12 Fibers per Ribbon - AccuRibbon S6 = Central Core - T = Toneable (only) S = 12 Fibers per Ribbon - AccuRibbon S6 = Central Core - T = Toneable (only) S = 12 Fibers per Ribbon - AccuRibbon S6 = Central Core - T = Toneable (only) S = 12 Fibers per Ribbon - AccuRibbon S6 = Central Core - T = Toneable (only) S = 12 Fibers per Ribbon - AccuRibbon S6 = Central Core - Griber Count DuctSaver DT Dry-Core Cable S6 = Central Core - T = Toneable (only)	







FOR ADDITIONAL INFORMATION PLEASE CONTACT YOUR SALES REPRESENTATIVE. You can also visit our website at www.ofsoptics.com or call 1-888-fiberhelp (1-888-342-3743) from inside the USA or 1-770-798-5555 from outside the USA.











AccuRibbon, AllWave, TrueWave, TeraWave, DuctSaver and MiDia are registered trademarks and Fortex and "The Fiber is the Network" are trademarks of OFS Fitel, LLC.

OFS reserves the right to make changes to the prices and product(s) described in this document at any time without notice. This document is for informational purposes only and is not intended to modify or supplement any OFS warranties or specifications relating to any of its products or services.

Copyright © 2017 OFS Fitel, LLC. All rights reserved.

OFS Marketing Communications Doc ID: osp-174 Date: 1117